



Irish national survey of households near new commercial wind and solar farms

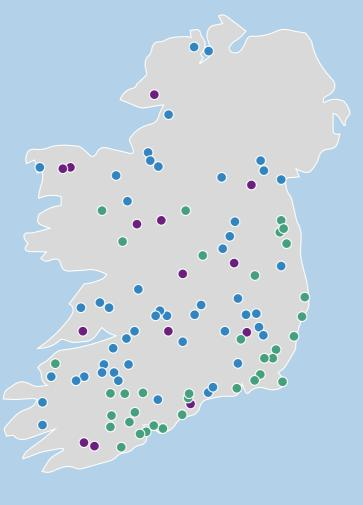
## **KEY FINDINGS**

May 2023



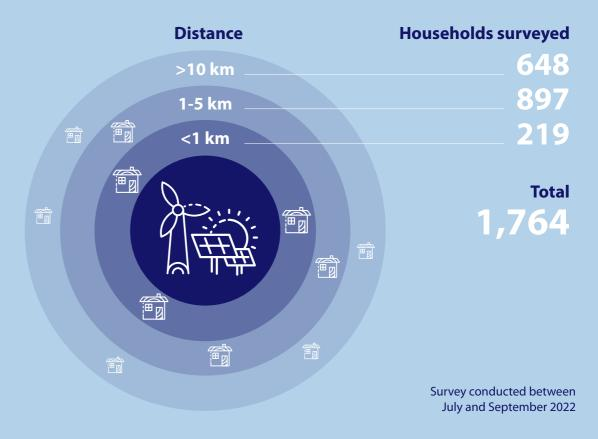
**SEAI** commissioned a national survey of the attitudes of people who live near to 50 new commercial solar or wind farm projects in Ireland.

This will form part of a long-term study to understand the effects of government policies on the public's support for Ireland's energy transition.



- New wind project site surveyed
- New solar project site surveyed
- Surveyed households far from a new solar or wind project

In 2022, surveyors conducted in-person interviews on the doorstep across all of rural Ireland. They surveyed 1,764 households. This included 1,116 households within 5km of a new commercial wind or solar project sites, of which 219 live within 1km of a project site.



## People's attitudes towards wind farms





67% **Positive** 



18% Neutral



12% Negative



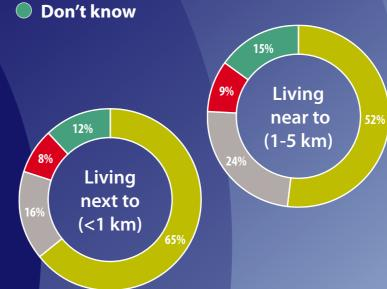
3% Don't know

#### **DETAILED RESULTS:**

	People who live next to (<1 km):	People who live near to (1-5 km):	People who live far from (>10 km):
	72%	62%	70%
	13%	20%	17%
	13%	14%	11%
?	1%	4%	3%

## People who believe...

- ... we have too few wind farms
- ... we have enough wind farms
- ... we have too many wind farms





### **SURVEY STATEMENT:**

"If I want, I can have a say in the planning process of a local wind project."

### People who live next to (<1 km)







## **SURVEY STATEMENT:**

"Project developers and the planning authorities take account of the opinions of communities close to wind projects."

### People who live next to (<1 km)





**30%** 



## People who live near to (1-5 km)







## People who live near to (1-5 km)







# People's attitudes towards **solar farms**





**Positive** 





Neutral



4% Negative



4% Don't know

#### **DETAILED RESULTS:**

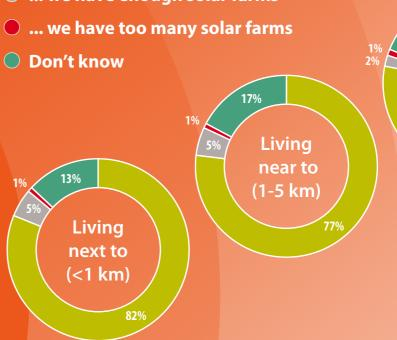
	People who live next to (<1 km):	People who live near to (1-5 km):	People who live far from (>10 km):
	81%	81%	80%
	14%	10%	11%
	1%	5%	3%
?	3%	4%	6%

## People who believe...











#### **SURVEY STATEMENT:**

"If I want, I can have a say in the planning process of a local solar project."

### People who live next to (<1 km)







### **SURVEY STATEMENT:**

"Project developers and the planning authorities take account of the opinions of communities close to solar projects."

### People who live next to (<1 km)







## People who live near to (1-5 km)







## People who live near to (1-5 km)







# People's attitudes to **Community Benefit Funds**

New wind and solar projects will distribute €335 million to communities near them.\*







**78% Positive** 

10% Neutral

8% Negative 4% Don't know

#### **DETAILED RESULTS:**

	People who live next to (<1 km):	People who live near to (1-5 km):	People who live far from (>10 km):
	84%	77%	78%
	7%	11%	10%
	7%	7%	8%
?	2%	5%	4%

Every household within 1km of a new wind turbine will receive at least €1,000 annually

## People who believe...

- ... this payment should be more
- ... this payment sounds about right
- ... this payment should be less
- ... this payment is inappropriate
- O Don't know





<sup>\*</sup>Total estimated value of community benefit funds across all RESS projects over 15 year period.

More information on this research can be found at:

## www.seai.ie/ress-impacts



#### Sustainable Energy Authority of Ireland

Three Park Place Hatch Street Upper Dublin 2 Ireland D02 FX65

- e info@seai.ie
- w www.seaii
- t +353 1 808 2100













